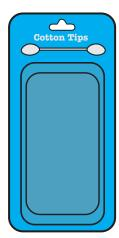
## Valentine Keeper

From: Mister Chuck Channel | https://youtu.be/UX-L9mf9egE

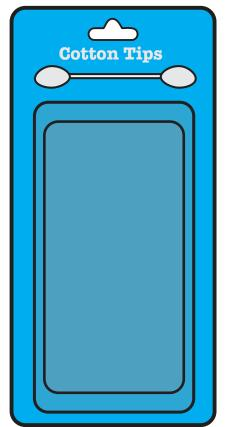
You Will Need...






**Empty Cotton Tips Box** 

1. Start by removing any of the cotton tip box top. All you will need for this project is the plastic box.

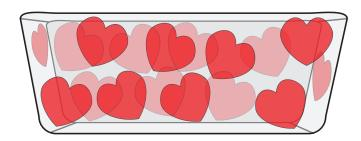




## Valentine Keeper

From: Mister Chuck Channel | https://youtu.be/UX-L9mf9egE

2. Next, cover the plastic box with Valentine stickers.



3. Finally, fill your box with all the Valentines you receive.



© 2022, chuckhartman.com. Permission granted to copy for educational purposes.